

How to complete self-assessment on Trade Portal



The aim of this presentation

This is a short step by step guide to assist you with completing the self-assessment using the trade portal.





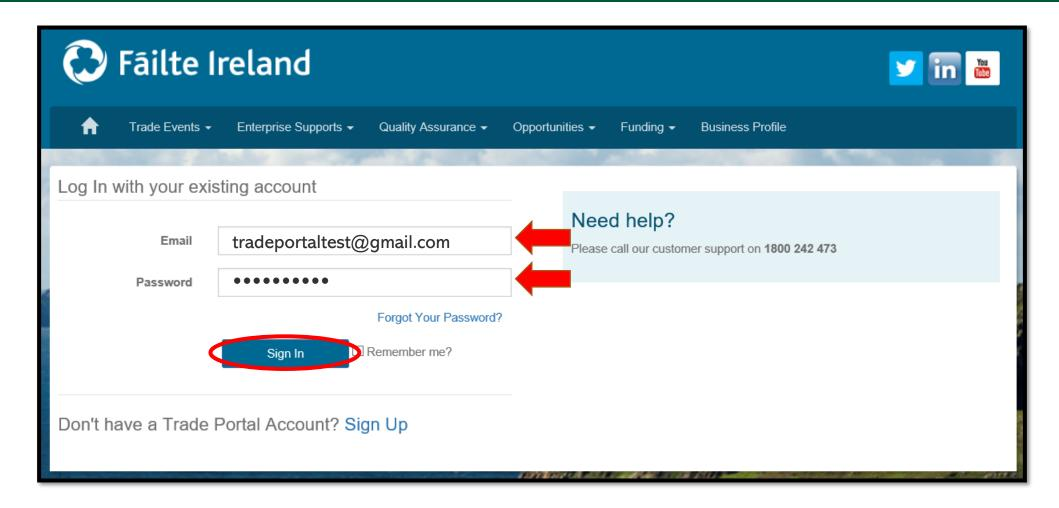


Log into the Trade Portal in the same way that you do for your renewals:

www.tradeportal@failteireland.ie

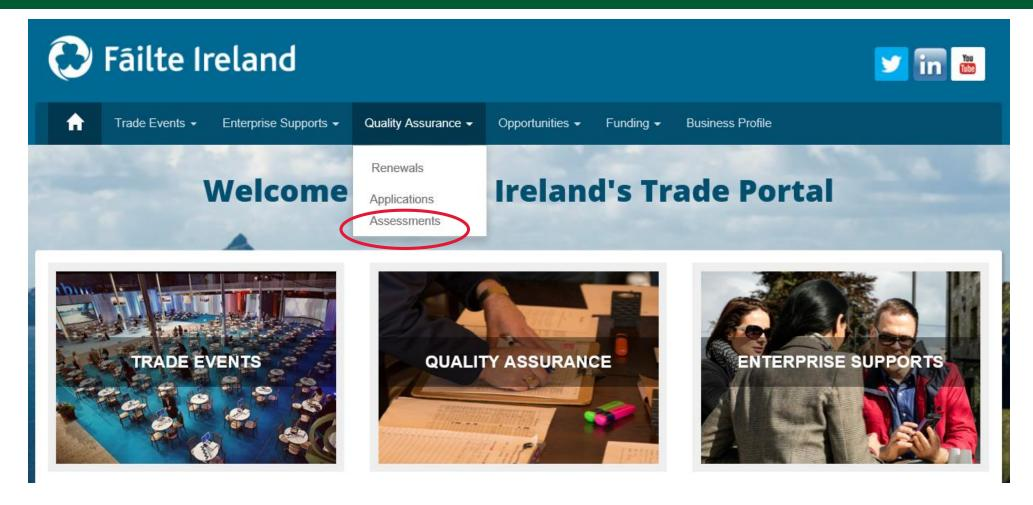
Click on the "Log In" button on the top right hand side.





Enter your email address and password in the same way that you do for Renewing your property

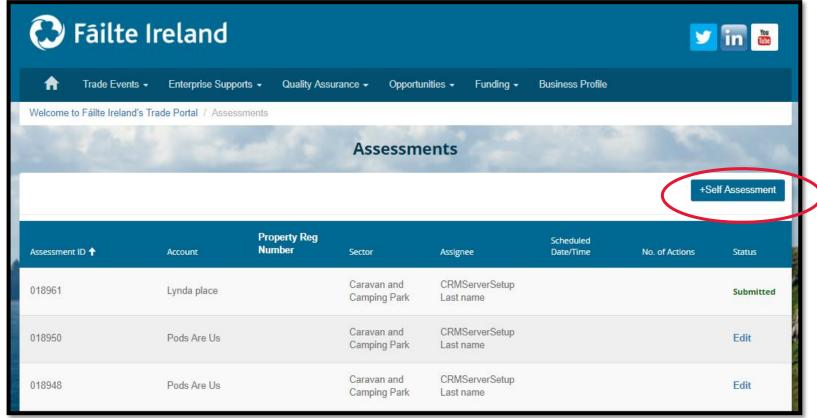




Click on the 'Quality Assurance' tab at the top of the screen

Then click on the 'Assessments' section

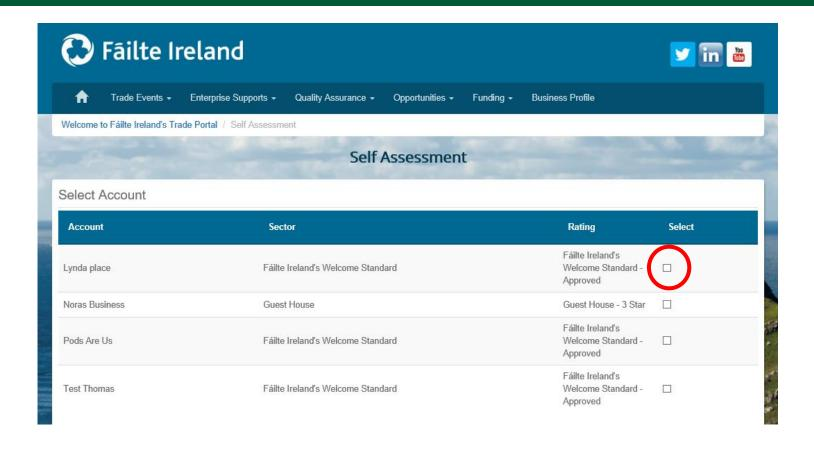




Then click on the **'+ Self Assessment'** button on the right hand side to start your self assessment.

You can start the self assessment mid way and it will save you answers, this is where you can see the Edit button. Once you have completed the self-assessment, you will see the Submitted button.





Choose your property that you wish to self-assess by ticking in the box to the right of the property.

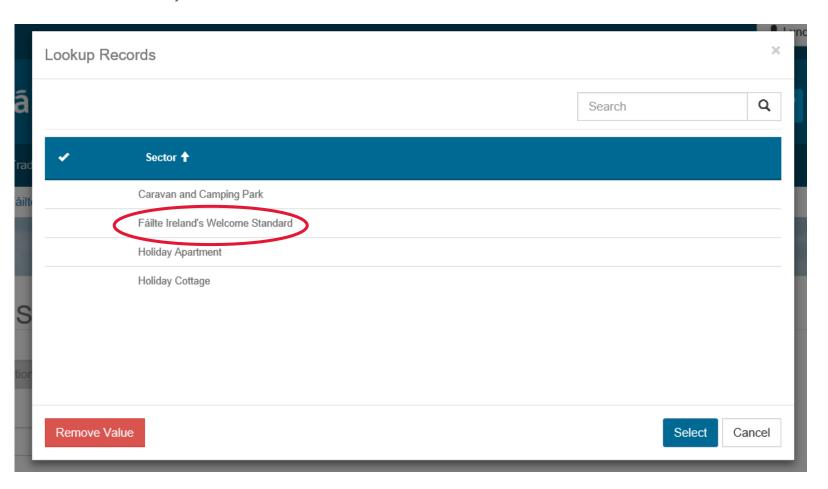


Self Assessment		
Select Sector		
Accommodation Test Ltd		
Sector		
	Q	
Classifications		
	Q	
Generate Assessment		

This page will allow you to choose the sector and classification, whether it is Approved or if you wish to go for classification

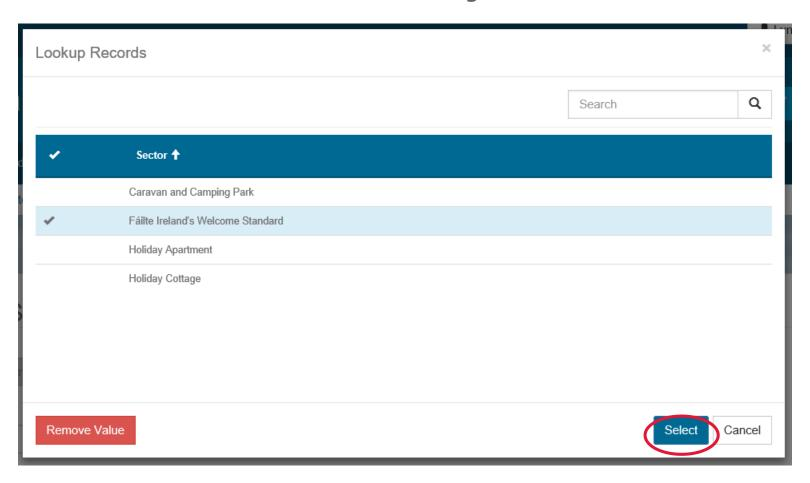


Click and choose your correct sector i.e. Fáilte Ireland Welcome Standard



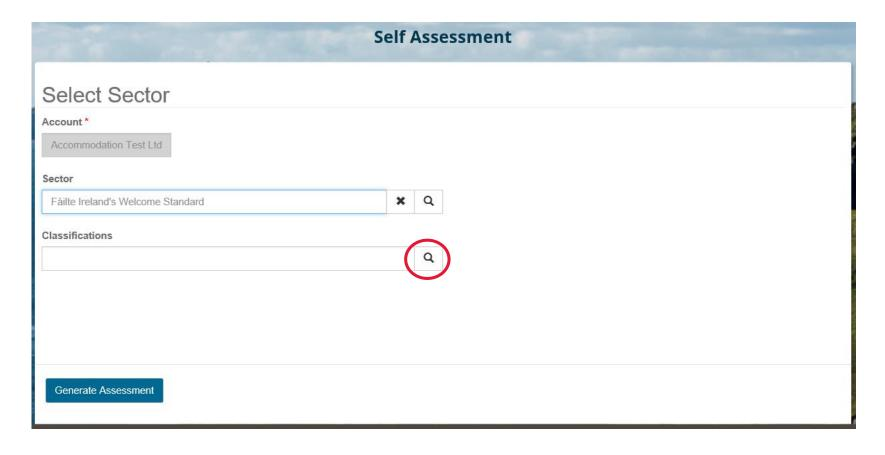


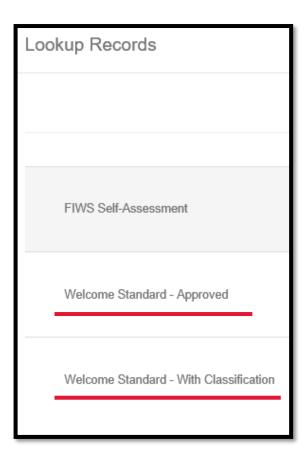
Then click on select at the bottom right to confirm the sector.





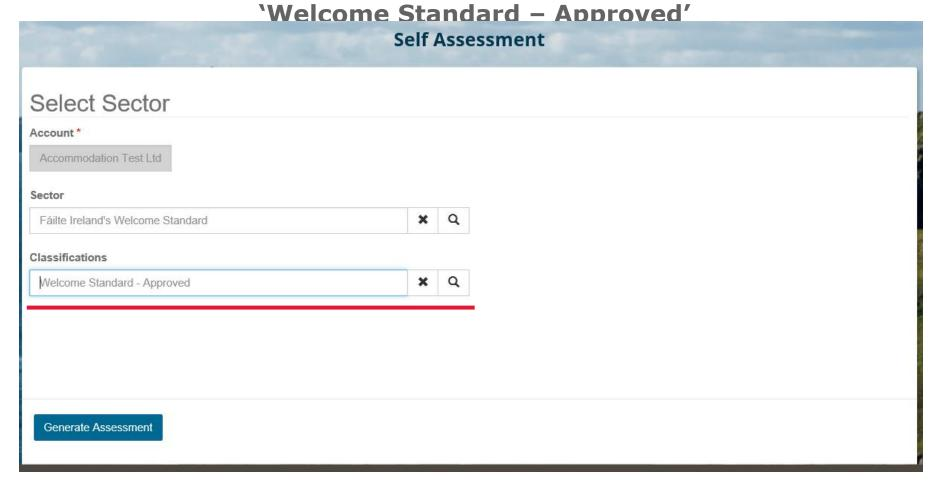
Next, choose the classification that you would like to self assess, whether it is for Approved or if you would like to apply for classification.







If you wish to choose to continue to be assessed as 'Approved', please choose



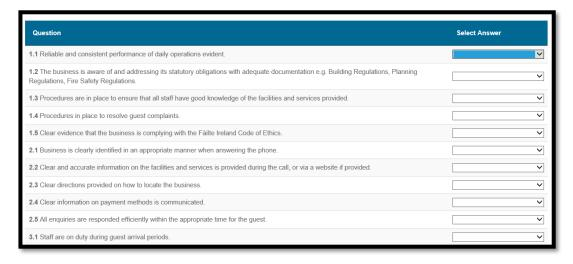
Then click on 'Generate Assessment'



If you wish to choose to continue to be assessed as 'Approved', please complete the:

- 1. Standards
- 2. Code of Ethics

Standards



Code of Ethics

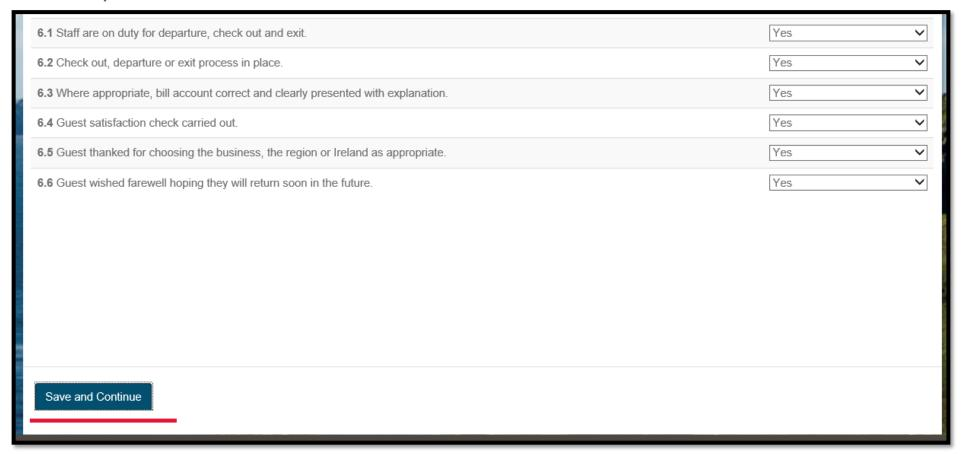
Code of Ethics	
Please read and answer the questions below. You must be able to answer yes to all questions to proceed. If you have any queries, you can contact the Editle Ireland Quality Assurance Team on 1800 607,000 or by email at quality assurance (in the contact the Editle Ireland Quality Assurance Team on 1800 607,000 or by email at quality assurance (in the contact the Editle Ireland Quality Assurance Team on 1800 607,000 or by email at quality assurance (in the contact the Editle Ireland Quality Assurance Team on 1800 607,000 or by email at quality assurance (in the contact the Editle Ireland Quality Assurance Team on 1800 607,000 or by email at quality assurance (in the contact the Editle Ireland Quality Assurance Team on 1800 607,000 or by email at quality assurance (in the contact the Editle Ireland Quality Assurance (in the contact the contact the Editle Ireland Quality Assurance (in the contact the contact the Editle Ireland Quality Assurance (in the contact th	Afailtairaland in
Question	Select Answer
Maintain high standards and fair practice in all business transactions.	
2. Recognise the right of the guest to courteous and honest service at all times.	~
3. Acquaint themselves with the respect visitors and guests and find out about their lifestyle, tastes and expectations.	
4. Provide guests with objective and honest information on their places of destination, accommodation, travel and hospitality.	~
5. Take a positive and proactive approach to dealing with queries from the general public whether they are their own customers or not.	~
6. Respect employees by providing appropriate training and development where required or beneficial, and by establishing a culture of	<u> </u>



Standards

When completing the standards, please answer all questions. Once all questions have been answered, click on 'Save and Continue'.

Please note, you must be able to answer yes to all questions to be able to proceed, with the exception of question 4.5.

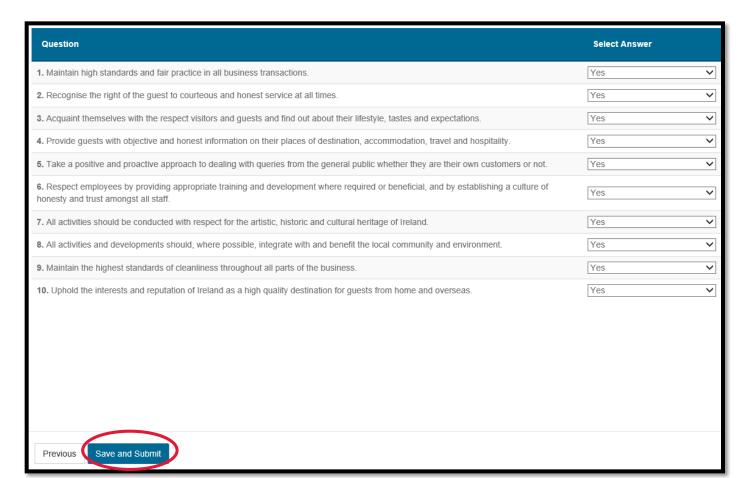




Code of Ethics

When completing the code of ethics, please answer all questions. Once all questions have been answered, click on 'Save and Submit'.

Please note, you must be able to answer yes to all questions to be able to submit the self-assessment.





Once you have submitted your self-assessment, you will receive an email within 48 hours confirming that your self-assessment has been submitted.

